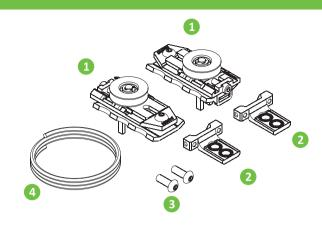
- 1. Stationary Roller for the Top Track
- 2. Fixator
- 3. Screws
- 4. Cable



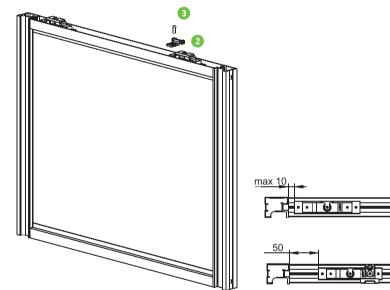
Installation Options


Two Doors - Together with Fixed Partitions

Two Doors, Overlapping Opening



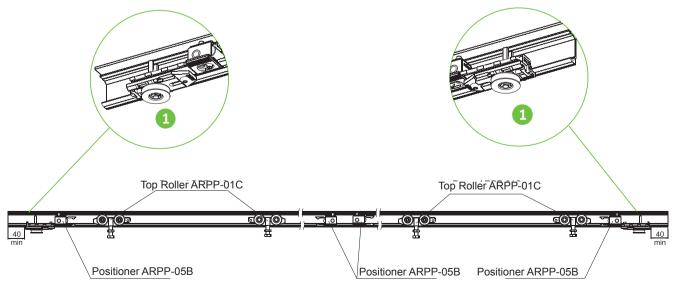
1 Install the Fixators on the Doors.





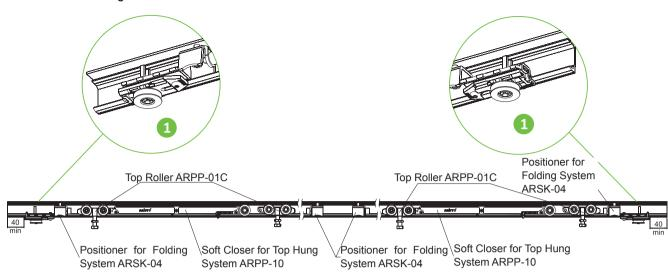
2 Insert other fittings into the top track.

Doors Without Soft Closing





Doors With Soft Closing



2 Insert the doors into the tracks and adjust them. Insert the cable and fix it by turning the hexagon bolts. Adjust the Soft Closers, the Positioners and install the Top Track Cover CKRU0592.

